

# MORNING MANTRA





# BEARS

WHAT'S FALLI



## Daily Derivatives & Market Report

DEC 27, 2022

## MARKET COMMENTARY



Healthy buying activity in second half of the session helped the Local equity markets to end Tuesday's session over half a percent higher propped up by Metal stocks. Key indices made positive start but soon turned volatile for little time, as traders were cautious on a private report that a sustained surge in Covid cases in China could further exacerbate a contraction in India's exports to its fourth-largest market in the coming months, as order flow has already been faltering at a steady pace. Street now forecast a 40-45% crash in exports to China this fiscal from \$21.3 billion in FY22 if the Covid surge continues through January. However, tracking firm Asian cues, markets further gained strength to trade higher after China said it would drop its quarantine requirements for inbound visitors, further easing three-year border controls aimed at curbing COVID-19.

Upward rally in metal sector's stocks supported the markets to maintain firm trade in afternoon session. Some support also came with reports that Gross direct tax collections for 2022-23 (up to November 30) are up by 29.66 per cent at Rs 10,93,385 crore, which was over Rs 8,43,301 crore collected during the corresponding period of last year. The growth has been achieved due to the performance of economy, administration and implementation of the provisions of the direct tax laws. In late afternoon session, bourses traded largely steady as sentiments were upbeat after Secretary in Department for

Promotion of Industry and Internal Trade (DPIIT) Anurag Jain said India has the third largest startup ecosystem in the world and the way startups are performing; soon the country will become a top ecosystem globally. He also said that the country's startups will attract significant foreign direct investments (FDI) in 2023 on account of steps being taken by the government to strengthen the ecosystem for budding entrepreneurs.

On the global front, European markets were trading higher tracking a global rally in equities after China further relaxed its COVID-19 curbs, raising hopes of a recovery in the world's second-largest economy. Asian markets ended in green as traders continue to react to indications that U.S. inflation may be receding after data showed consumer spending and inflation slowed in November. However, this may not enough to discourage the US Fed from driving interest rates to higher levels next year. Back home, sector wise, sugar stocks remained in limelight after Ministry of Consumer Affairs, Food and Public Distribution announced 100 percent incentive on sugar sacrificed for producing ethanol from B-heavy molasses, sugarcane juice and syrup.

# **MARKET SELFIE**



#### **MARKET SUMMARY**

<b>Domestic Indices</b>	Close	Points	% Change
SENSEX	60927.43	361.01	0.60
NIFTY	18132.30	117.70	0.65
MIDCAP	25185.16	194.74	0.78
SMLCAP	28517.04	410.29	1.46
BSEFMC	16163.77	-35.05	-0.22
AUTO	28709.94	233.85	0.82
POWER	4320.27	48.95	1.15
REALTY	3393.76	46.28	1.38
BSE IT	28671.67	254.71	0.90
BANKEX	48786.71	284.84	0.59
OIL GAS	19859.19	210.70	1.07
METAL	20639.25	905.06	4.59
INDIA VIX	15.29	-0.64	-4.02

#### **ADVANCE - DECLINE**

Index	Advance	Decline	Unchanged
NSE	1920	435	47
BSE	2572	926	133

## MARKET TURNOVER (₹ in Crs)

Segment	Current	Previous	Net %
BSE CASH	3176	3512	(10)
NSE CASH	43313	46550	(7)
NSE F&O	21601555	13796080	57

#### **KEY INDICES RATIOS**

INDEX	P/E	P/B	Dividend Yield
NIFTY	21.79	4.26	1.27
SENSEX	23.70	3.41	1.17

# **KEY NUMBERS TRACKER**



#### FII – DII ACTIVITY IN CASH SEGMENT (₹ in Crs)

FII-DII*	Buy	Sell	Net
DII	4403	3781	622
FII	2123	2990	(868)

Note: FPI & DII Figures are provisional

Dolla

#### FII ACTIVITY IN DERIVATIVES SEGMENT (₹ in Crs)

FII	Buy	Sell	Net
Index Futures	5334.86	5291.63	43
Index Options	1376412.08	1380270.54	(3858)
Stock Futures	44326.14	43724.45	602
Stock Options	9415.58	9435.11	(20)

#### **PUT-CALL RATIO**

Index	Current	Previous
NIFTY	1.11	0.96
BANK NIFTY	1.37	1.27

<b>DOLLAR I</b>	NDEX
-----------------	------

ar Index	Current	Previous	% Change
DXY	103.99	104.31	-0.30

## **10-YEARS G-SEC YIELD**

Country	Current	Previous	% Change
INDIA	7.308	7.319	-0.15
USA	3.745	3.747	-0.05

## KEY COMMODITIES TRACKER (in \$)

Commodity	Current	Change Points	% Change
Gold	1807.70	5.98	0.34
Silver	24.11	0.26	1.10
Crude-Oil	80.22	0.66	0.83
<b>Brent-Crude</b>	84.68	0.76	0.91

# **CURRENCY FUTURES & INDEX TRENDS TRACKER**



#### **CURRENCY FUTURES**

Expiry	Close	Change Points	% Change
28 DEC -22 USD-INR	82.85	0.15	0.19
28 DEC -22 EUR-INR	88.38	0.49	0.56
28 DEC -22 GBP-INR	99.85	0.01	0.01
28 DEC -22 JPY- INR	62.19	-0.01	-0.01

## **INDICES – SUPPORT-RESISTANCE-PIVOT LEVELS**

Index	Close	<b>S2</b>	S1	Pivot	R1	R2
NIFTY	18132	17901	18017	18083	18199	18265
SENSEX	60927	60192	60560	60773	61141	61354
NIFTY FUTURES	18144	17905	18025	18088	18208	18271
BANK NIFTY	42860	42194	42527	42727	43060	43260
CNX IT	28636	28200	28418	28552	28770	28903
CNX MIDCAP	31284	30862	31073	31217	31427	31571
CNX SMALLCAP	9646	9475	9561	9628	9713	9781
INDIA VIX	15.29	14.25	14.77	15.45	15.97	16.65

#### **INDEX TREND ANALYSIS**

Index	Daily	Weekly	Monthly
NIFTY	Neutral	Neutral	Buy
SENSEX	Neutral	Neutral	Buy
NIFTY FUTURES	Neutral	Neutral	Buy
BANK NIFTY	Neutral	Neutral	Buy
CNX IT	Neutral	Sell	Buy
CNX MIDCAP	Neutral	Neutral	Buy
CNX SMALLCAP	Neutral	Neutral	Buy
INDIA VIX	Neutral	Neutral	Sell


#### **SECURITIES BAN IN F&O TRADES FOR 28-12-2022**

#### **BALRAMCHIN, IBULHSGFIN, PNB**



#### NIFTY

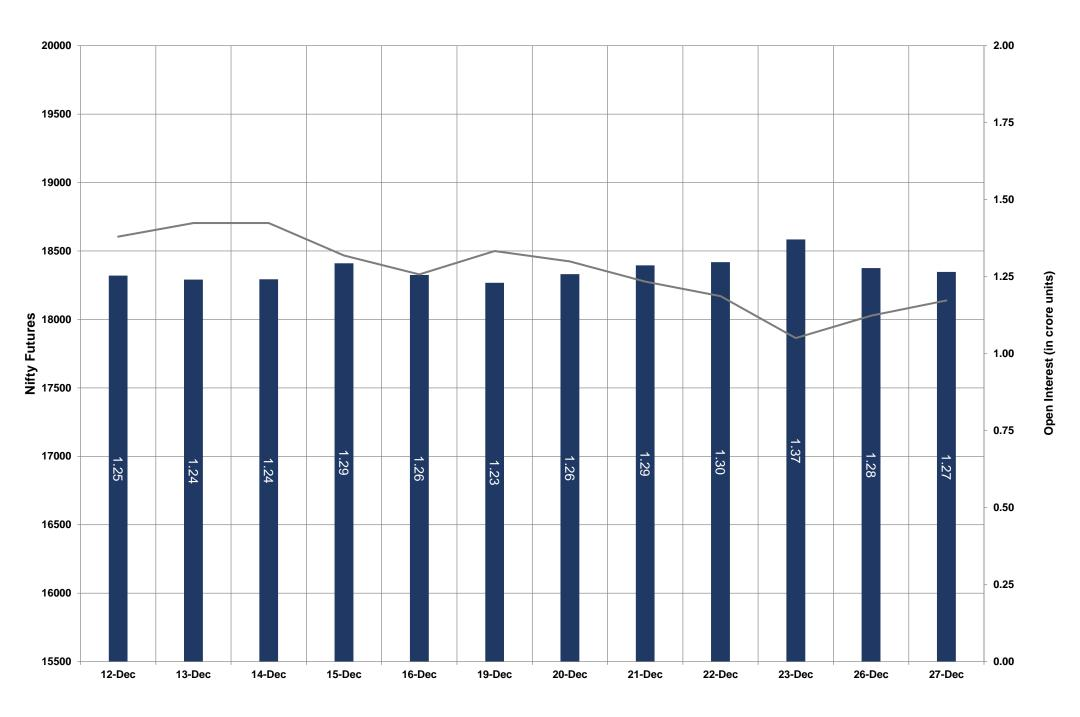


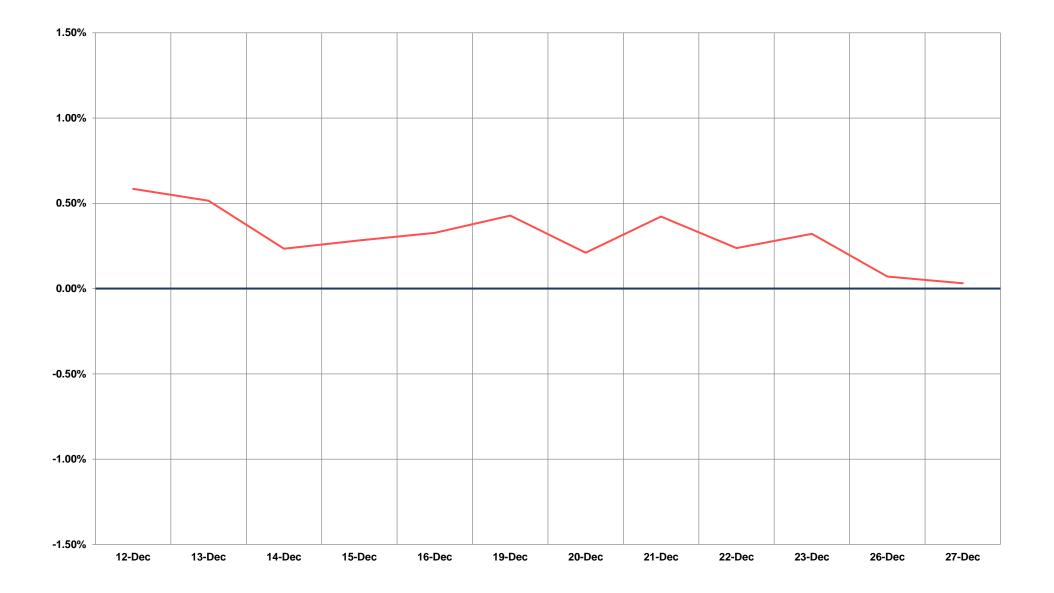


- Nifty Cash = 18132.30 (0.65%)
- Resistance levels = **18230** and **18300**
- Support levels = 18020 and 17950



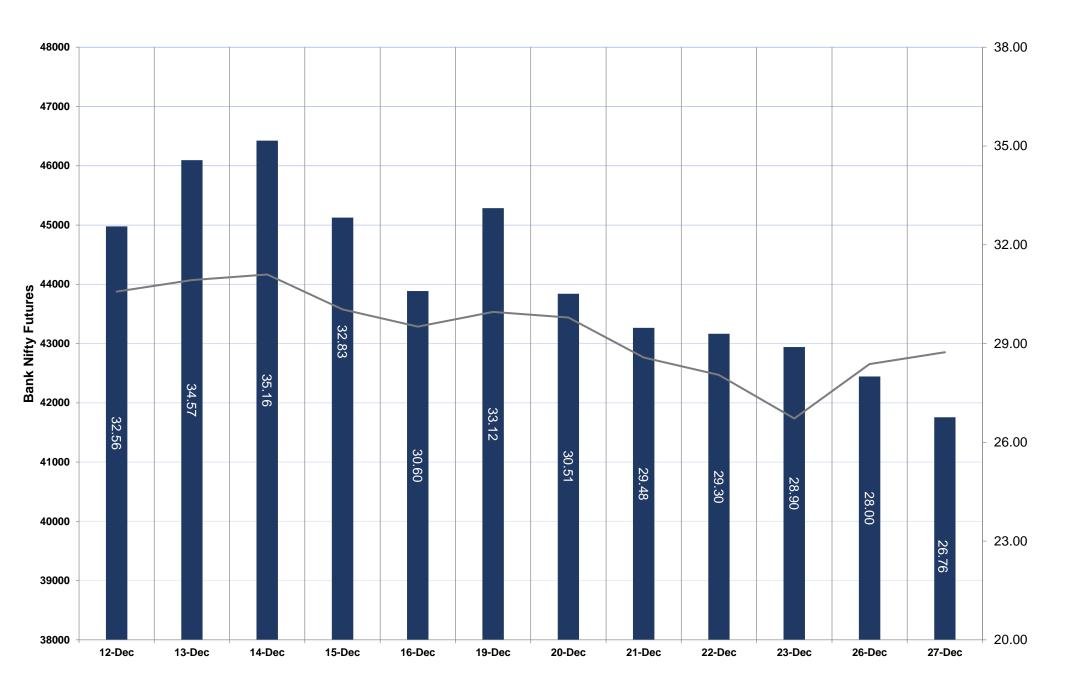
#### **NIFTY FUTURES**

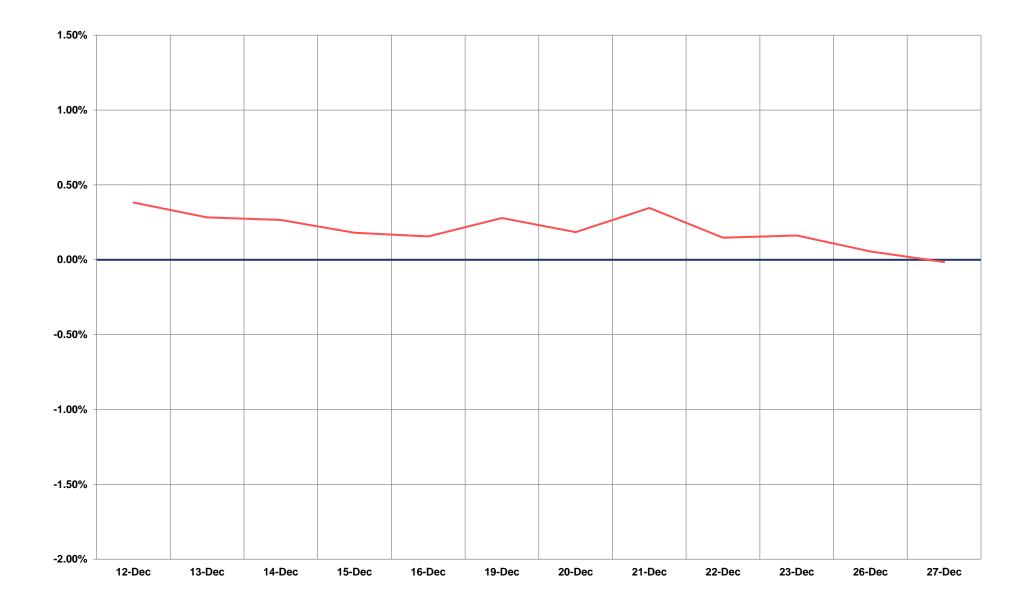






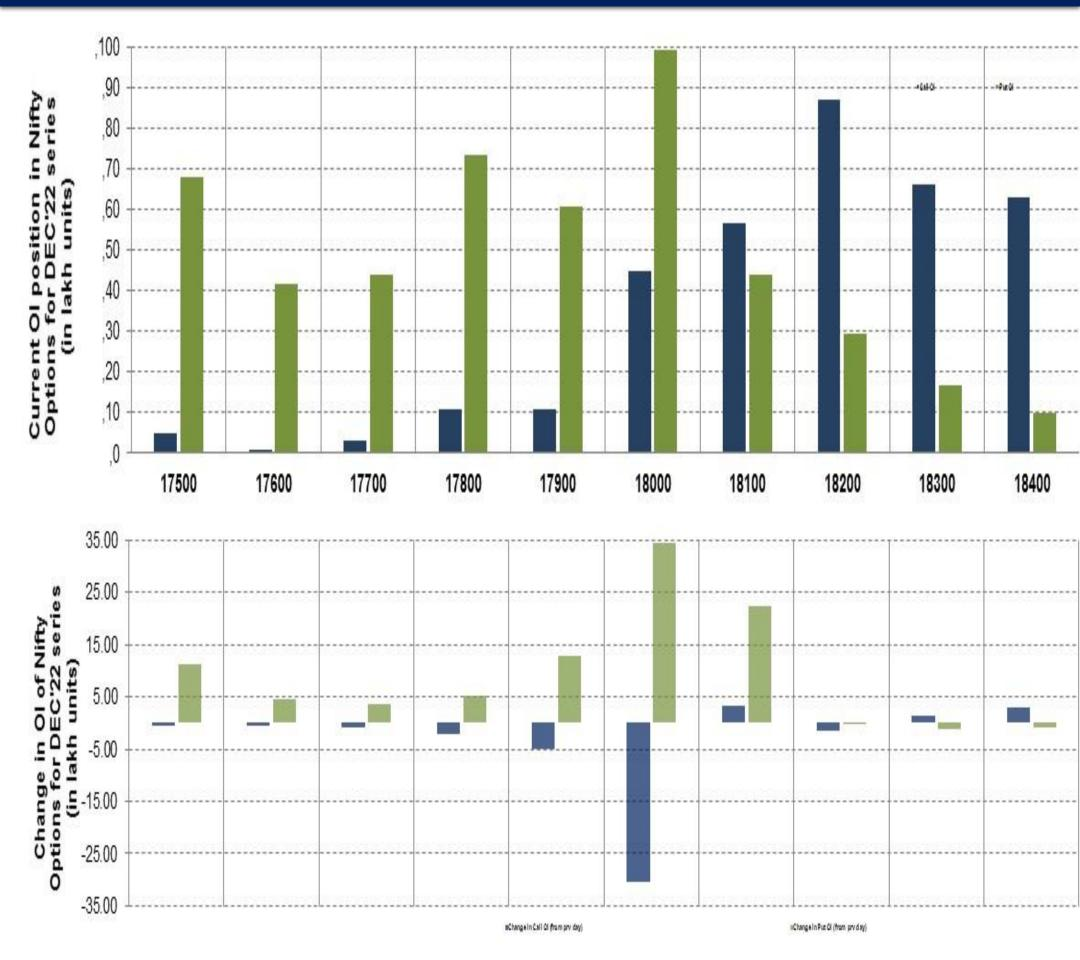
#### **BANK NIFTY FUTURES**







#### **NIFTY OPTIONS**



- Most Active Nifty Call with a reduction of 3.05 million in Open Interests is Strike Price of 18000
- Most Active Nifty Put with an addition of 3.43 millions in Open Interests is Strike Price of 18000
- Maximum Open Interest an outstanding was 8.70 millions for Calls at Strike Price of 18200
- Maximum Open Interest an outstanding was 9.91 millions for puts at Strike Price of 18000

#### Disclaimer



The Information provided by SMS or in newsletter or in any document has been prepared by Shah Investor's Home Ltd (SIHL). The Information provided by SMS or in newsletter does not constitute an offer or solicitation for the purchase or sale of any financial instrument or as an official confirmation of any transaction. The information contained herein is from publicly available data or other sources believed to be reliable, but we do not represent that it is accurate or complete and it should not be relied on as such. SIHL or any of its affiliates/ group companies shall not be in any way responsible for any loss or damage that may arise to any person from any error in the information contained in this report or SMS. This Information provided by SMS, reports or in newsletter is provided for assistance only and is not intended to be and must not alone be taken as the basis for an investment decision. The user assumes the entire risk of any use made of this information. Each recipient of this Information provided by SMS, report or in newsletter should make such investigation as it deems necessary to arrive at an independent evaluation of an investment in the securities of companies referred to in this information provided by SMS, report or in newsletter (including the merits and risks involved), and should consult his own advisors to determine the merits and risks of such investment. The investment discussed or views expressed may not be suitable for all investors. This information is strictly confidential and is being furnished to you solely for your information.

The information should not be reproduced or redistributed or passed on directly or indirectly in any form to any other person or published, copied, in whole or in part, for any purpose. The information provided by report or SMS is not directed or intended for distribution to, or use by, any person or entity who is a citizen or resident of or located in any locality, state, country or other jurisdiction, where such distribution, publication, availability or use would be contrary to law, regulation or which would subject SIHL and affiliates/ group companies to any registration or licensing requirements within such jurisdiction. The distribution of this Information provided by SMS or in newsletter in certain jurisdictions may be restricted by law, and persons in whose possession this Information provided by SMS or in newsletter comes, should inform themselves about and observe, any such restrictions. The information given or Information provided by SMS, report or in newsletter is as of the date of the issue date of report or the date on which SMS provided and there can be no assurance that future results or events will be consistent with this information. This information is subject to change without any prior notice. SIHL reserves the right to make modifications and alterations to this statement as may be required from time to time. However, SIHL is under no obligation to update or keep the information current.

Nevertheless, SIHL is committed to providing independent and transparent recommendation to its client and would be happy to provide any information in response to specific client queries. Neither SIHL nor any of its affiliates, group companies, directors, employees, agents or representatives shall be liable for any damages whether direct, indirect, special or consequential including lost revenue or lost profits that may arise from or in connection with the use of the information. Past performance is not necessarily a guide to future performance. The disclosures of interest statements incorporated in the Information provided by SMS, report or in newsletter are provided solely to enhance the transparency and should not be treated as endorsement of the views expressed in the report. The analyst for this report certifies that all of the views expressed in this report accurately reflect his or her personal views about the subject company or companies and its or their securities, and no part of his or her compensation was, is or will be, directly or indirectly related to specific recommendations or views expressed in this report.